Multi-protocol transport and datacom solutions

Smarter testing across your entire network up to 400G

EXFO leads the 5G revolution with the most complete testing portfolio in the industry, featuring automated, versatile and future-proof solutions. With support for multiple technologies—including Ethernet, Fibre Channel, Transport, CPRI, eCPRI, and more—EXFO solutions validate network performance from the lab to the field quickly, easily and with first-time-right results.

BUSINESS ETHERNET AND TRANSPORT

Activate services fast and intelligently

- Multitechnology, multiport testing from 56K to 400G complete feature set: Ethernet, OTN, SONET, SDH, DSn, PDH, ISDN, synchronization
- Service activation using EXFO's unique iOptics and iSAM, making testing intelligent, simpler and faster
- · Portable 4 x 100GE test set unique in the industry
- · Full suite of Fibre Channel testing from 1X to 32X

DATA CENTER

Speed up transceiver validation

- iOptics: powerful and easy-to-use transceiver testing tool for AOC cables, QSFP28, SFP28, QSFP+, CFP4, SFP, bidirectional SFP
- Portable QUAD PORT solution to test multiple circuits simultaneously: 4 x 100G, 4 x 25G, 4 x 10G
- Intelligent applications provide a complete test suite in a single-page configuration for quick test results
- · Industry leader in high-accuracy latency measurements







5G, FRONTHAUL, MIDHAUL AND BACKHAUL

Install, validate and troubleshoot your 5G and 4G networks

- iORF: the only intelligent application for RF spectrum analysis over CPRI in the industry
- iOptics: intelligent pluggable optics test application
- eCPRI, CPRI up to option 10 (24.3G), OBSAI and up to 100G Ethernet testing
- · Integrated and intelligent fiber testing

NEMS AND LABS

Validate the design and the features of network elements

- Optical transport system validation up to 100G: Ethernet, OTN, SONET/SDH, FC, CPRI/OBSAI, eCPRI
- Advanced OTN testing: single and multistage mappings, ODUflex multichannel with mixed mappings
- · Full transceiver validation
- · Wireless 5G transport validation



ш



CHOOSE THE TESTING SOLUTION THAT MEETS YOUR REQUIREMENTS

FEATURES	FTBx-8870	FTBx-8880	FTBx-88260	FTBx-88200NGE
iOptics	•	•	•	•
iSAM	•	•	•	•
iORF	• •	b •	b •	
Ethernet				
Dual-port Ethernet testing	•	•	•	•
BERT	•	•	•	•
Unframed BERT	•	•	•	•
RFC 2544	•	•	•	•
Smart loopback	•	•	•	•
ITU-T Y.1564 testing (EtherSAM)	•	•	•	•
Traffic generation and monitoring	•	•	•	•
RFC 6349 (up to 10G)	•	•	•	•
RFC 6349 (40G and 100G)			•	•
Carrier Ethernet OAM (up to 10G)	•	•	•	•
Link OAM (up to 10G)	•	•	•	•
Dual test set (asymmetrical tests)	•	•	•	•
Layer 2 transparency	•	•	•	•
Tunable SFP+	•	•	•	•
Transport				
OTN OTU1/2	•	•	•	•
OTN OTU3/4			•	•
ODU Mux, EoOTN, ODU0, ODUflex	•	•	•	•
Multichannel OTN and mixed mapping testing				a •
FlexE clients / FlexE 2.1			•	
OTN GCC BERT (Power OTN OH analysis)	•	•	•	•
DSn/PDH (DS1/E1)	•	•		
DSn/PDH (DS3, E3 and E4)		•		
ISDN PRI	b •	ь ●		
SONET/SDH	•	•	•	•
Synchronization				
1588 PTP/SyncE	•	•	•	•
Wander and time error		•	•	
Fibre Channel				
Fibre Channel (1X, 2X, 4X, 8X and 10X)	•	•	•	•
Fibre Channel 16X			•	•
Fibre Channel 32X			•	
Wireless				
eCPRI 10G	•	•	•	•
eCPRI 25G			•	
Dual-port eCPRI			•	
CPRI 1.2 Gbit/s to 10.1 Gbit/s	•	•	•	•
CPRI 24.3 Gbit/s			•	
OBSAI 1.5 Gbit/s, 3.1 Gbit/s and 6.1 Gbit/s	•	•	•	•
Dual-port CPRI	•	•	•	
	h	h	h	
OpticalRF BBU emulation	b b •	ь • •	b • •	

a. Available on the FTB-2, FTB-4 Pro, LTB-2 and LTB-8 platforms.

b. Available on FTB-1 Pro platforms.



FIELD TESTING: FTB-1 PRO

Choose the portable platform that meets your field testing needs

FTB-1 Pro modular platforms are the most flexible solutions because they allow users to build a test set that includes the tools they really need. The unique advantage of this design is twofold. First, it allows engineers and field technicians to easily change the test module in the field so that the right test is performed during infrastructure deployment, service activation or troubleshooting. Second, it protects the investment in test instruments. This is particularly valuable in light of all the new testing needs coming with 5G.

5G standards are currently being developed. Only flexible, future-proof solutions will help MSOs, data centers, service providers and NEMs invest properly in their fleet of test instruments and minimize acquisition costs.

The modular FTB-1 Pro platform is available in three configurations.

FTB-1 Pro single-carrier (SC)

This configuration offers engineers and field technicians the most compact and flexible one-slot test solution. The platform can host either an OTDR module or a 10G module for transport and Ethernet testing. It provides optical and electrical interfaces from 56K to 10G to easily turn-up, validate and troubleshoot OTN, SONET/SDH, DSn/PDH, ISDN/PRI, CPRI/OBSAI, Fibre Channel and Ethernet services, including dual port 10G multiservice testing.

FTB-1 Pro dual-carrier (DC)



	CONFIGURATIONS		
Test module support	Single-carrier	Dual-carrier	High-power dual-carrier
FTBx-8880 (10G module)	•	a •	a
FTBx-8870 (10G module)	•	e •	• a
FTBx-88200NGE (100G module)		• ^b	°
FTBx-88260 (25G & 100G module)		• ^b	°

a. Platform with two modules enables QUAD 10GE testing

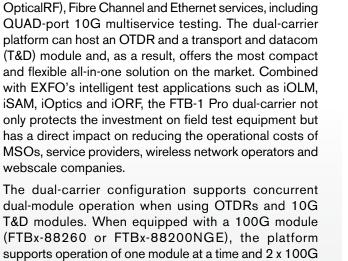
b. Platform can host one 100G module at a time.

c. With two modules, it enables QUAD 100GE testing.

FTB-1 Pro high-power dual-carrier (HPDC)

The high-power dual-carrier configuration features the FTB-1 Pro platform's most flexible solution, allowing simultaneous dual-module operation of all modules supported by the platform. The high-power version of the dual-carrier configuration offers simultaneous QUAD 100GE testing, which makes it the most compact 4 x 100GE field tester on the market when housing 2 x 100G test modules (FTBx-88200NGE or FTBx-88260).

testing.



The dual-carrier configuration offers engineers and

field technicians multiple configurations by hosting two modules allowing simultaneous optical, Ethernet and transport testing, depending on the modules used in the platform. It provides optical and electrical interfaces from 56K to 100G to easily turn-up, validate and troubleshoot transport technologies (OTN, SONET/SDH, DSn/ PDH, ISDN), 5G and fronthaul (eCPRI, CPRI, OBSAI,



LAB TESTING Select the most suitable platform for your lab or benchtop operation



LTB-8 rackmount

LTB-2 rackmount

The LTB-8 is 3U-high platform that offers rackmount or benchtop operation for both lab and production environments plus eight slots that can be accessed individually. It can host optical and T&D FTBx modules such as FTBx-8880, FTBx-8870, FTBx-88200NGE and FTBx-88260.

When equipped with 8 x FTBx-88260 or 8 x FTBx-88200NGE, this multiservice, multitechnology solution can test up to 16 x 100GE simultaneously.

The LTB-2 rackmount solution is a more compact version of the LTB-8 platform and occupies one rack unit. It can host two single-slot modules that run concurrently and independently. When equipped with 2 x FTBx-88200 or 2 x FTBx-88200NGE, this solution can test up to 4 x 100 GE simultaneously.



FTB-4 Pro modular platform

The FTB-4 Pro offers four slots to house different optical and T&D modules: FTBx-8880, FTBx-8870, FTBx-88200NGE and FTBx-88260. This platform is the most suitable portable lab solution in a test scenario that requires optical spectrum analysis, OTDR validation and multiservice multitechnology service verification.

When equipped with 4 x FTBx-88260 or 4 x FTBx-88200NGE, the FTB-4 Pro can test up to 8 x 100GE circuits running simultaneously.



FTB-2 Pro modular platform

EXFO's most compact modular lab-focused portable platform features two slots that can house optical and T&D modules.

When equipped with 2 x FTBx-88200NGE or 2 x FTBx-88260, the FTB-2 Pro enables 4 x 100GE testing.



EXFO Multilink test environment

EXFO Multilink is a multi-user, multimodule and multiplatform software application that enables remote control access of each platform and module through a centralized dashboard featuring an easy-to-use, web-based graphical user interface. The multilink environment is controlled by a virtual server available on LTB-8 platforms and the environment can manage LTB-2, LTB-8, FTB-4 Pro and FTB-2 Pro platforms.



CHOOSE THE TRANSPORT AND DATACOM MODULE THAT MEETS YOUR TESTING REQUIREMENTS

FTBx-88260: 10G, 25G, 40G, 50G and 100G testing with swappable transceiver interfaces

Today's wide variety of pluggable transceivers and the rapid rate at which new types of transceivers are being launched complicates telecom industry investment decisions. Whether we consider SFP and SFP+ (for rates up to 10G), look at QSFP28 and CFP4 (for 100G rates) or start adding SFP28 (for 25G rates) and PAM4 QSFP28 for 50GE transmissions, it becomes clear that integrating all these into the network is a challenge. With the imminent arrival of even more transceiver types (e.g., SFP56, SFP-DD, QSFP-56), NEMs will struggle to keep up while data centers and network operators will have difficulty integrating them in their networks.

With those challenges in mind, EXFO has introduced the FTBx-88260 T&D test module. This customizable unit is built with EXFO's Open Transceiver System (OTS), an innovative evolutionary design concept that enables users to match the module's interfaces with their specific testing needs. It's future-proof, so as new transceivers are developed and launched, testing them will be as simple as changing an OTS insert in the test module rather than having to purchase an entirely new test unit.

The FTBx-88260 offers two OTS slots (A and B) that can each house any of the options below:



FTBx-88260

OPEN TRANSCEIVE	R SYSTEM	SUPPORTED INTERFACES	FEATURES	NUMBER OF TEST PORTS
	SFP28	SFP, SFP+, tunable SFP+, SFP28, copper SFP, SFP+ and bidirectional SFP	 10M to 25G data rates FC 1X to FC 32X data rates Dual-port capability 	2
	QSFP28	QSFP+, QSFP28	• 25G / 40G / 50G / 100G data rates • Dual-port capability • AOC cables	2
	CFP4	CFP4, SMA (REF OUT)	 100G data rate Ref out for eye diagram analysis Dual-port offered with extra OTS 	1
	SYNC	SMAª, SMB (EXT CLK and 1PPS)	 Built-in GNSS/GPS^a Ideal solution for one-way delay Ready for next-gen timing applications^a 	1 ^b

a. For more information, please contact EXFO.

b. With 1 PPS as test port



FTBx-8880/8870: comprehensive 10G testing

This series of modules provides a full suite of testing capabilities for multiple technologies from 56K to 10G, addressing different test applications both in field and lab scenarios: legacy testing (DSn/PDH), metro and longhaul Ethernet network, transport technology (OTN), fronthaul/backhaul, data centers, 5G deployment, etc.

FTBx-88200NGE: the test solution for next-generation 40G-100G networks

Multiple 100G interfaces enable both data centers and carriers to deploy 100G circuits more cost effectively. It offers integrated CFP4 and QSFP28/QSFP+ interfaces, ready for 100G network diversity.

PHYSICAL INTERFACES	FTBx-8870	FTBx-8880	FTBx-88200NGE
RJ45	•	•	● ^a
RJ48C	•	•	
BNC	• ^b	•	
Bantam		•	
SFP/SFP+	• c	• c	• ^c
QSFP+/QSFP28			•
CFP4			٠

a. With the use of a copper SFP.

b. BNC connector for input clock only.

c. Supports tunable SFP+ and copper SFP+.



FTBx-8870

EXFO

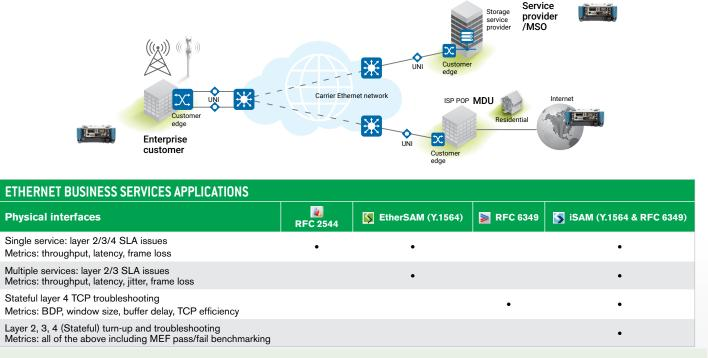
BUSINESS ETHERNET AND TRANSPORT

Key benefits

EXFO's market-leading products are designed to make service turn-up and troubleshooting activities easy and fast. Service providers, system operators and contractors rank EXFO solutions number one in the market for both business Ethernet service and transport testing. EXFO's solutions once again lead the pack with our latest introduction of the FTBx-88260 module. EXFO's customers are no longer handcuffed by having to yet again purchase a new system to work with the latest optical transceiver. EXFO's OTS system guarantees the ability to interchange transceivers as tests become fully standardized.

EXFO's applications are also market leading. EXFO'S T&D test sets and modules cover all the typical Ethernet standard testing applications including BERT, RFC 2544, EtherSAM (ITU-T Y.1564) and RFC 6349 L4 TCP testing. EXFO also provides iSam, which combines all the cutting-edge standards tests into one EXFO-exclusive, user-friendly service turn-up and troubleshooting tool. From a transport perspective, EXFO's solutions cover legacy TDM DSn/PDH and ISDN PRI all the way to SONET/SDH and full-blown OTN testing up to OTU4.

Service providers and MSOs can expedite service activation by taking advantage of EXFO's unique QUAD port 100GE solution. Technicians can simultaneously validate 4 x 100G services using one portable tester: the QUAD port 100G kit. It enables faster deployment of multiple 100GE services and more productive use of test set fleets, which lowers both OPEX and CAPEX. The LTB-2 rackmount platform also features up to 4 x 100GE simultaneous testing. MSOs can have a universal test device located in central offices, promoting execution of standardized test procedures.



Recommended test kits

Service provider/MSO/Managed services kit



FTB-1 Pro DC FTBx-88260 FTBx-8880

Benefits:

- EXFO's OTS system helps you protect your investment
- Complete Ethernet and transport feature set
 - Dual-port Ethernet up to 100G
 - DSn/PDH/ISDN/SONET/SDH
 - OTU1 to OTU4 and Fibre Channel 1X to 32X
 - Synchronization: 1588 PTP, SyncE, wander and time error

Simultaneous QUAD port 100G kit



FTB-1 Pro HPDC 2 x FTBx-88260

Benefits:

Unlimited dual-port capability

- 2 x OTU4 multistage mapping and FEC
- 4 x 100G BERT tests
 - Minimizes testing time required, reducing OPEX and improving technician efficiency
- ZERO overheating issues

1G turn-up kit



Benefits:

- Turn-up via Ookla Speedtest[™]
- Business/Residential turn-up via
 GPON emulation
 - · GF
 - ۰LAN
 - Optical SFP
- WiFi

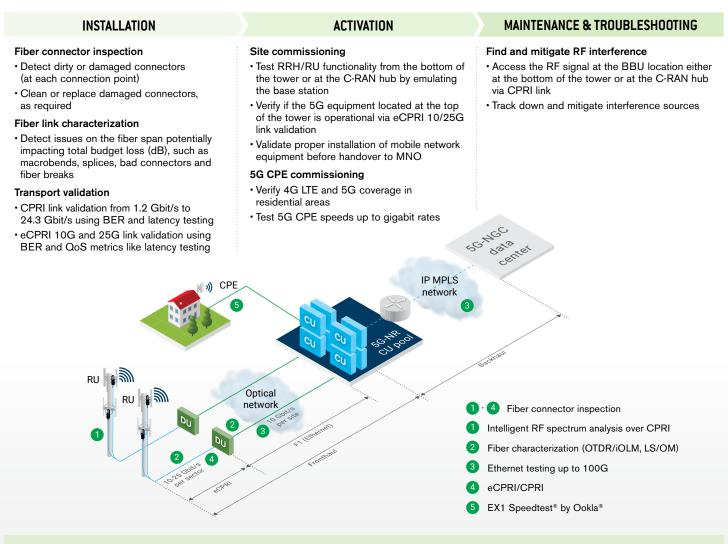


5G, FRONTHAUL, MIDHAUL AND BACKHAUL

Laying the foundation for 5G while strengthening your existing 4G network

As the industry migrates to LTE-Advanced Pro and 5G, latency, power loss and bit-error rate performance will become major concerns due to increasingly demanding fronthaul, midhaul and backhaul requirements. Fronthaul networks will be required to support speeds of up to 25 Gbit/s, 50 Gbit/s, even 100 Gbit/s with higher traffic loads and more demanding services. Deploying a rock-solid network that's massively scalable and able to support any new service demanded by customers can be challenging–unless you have the right test tools and procedures in place.

Test smarter with the FTB 5GPro test solution: Following standardized, field-proven procedures and using intelligent, flexible test solutions take the guesswork out of setup, execution and analysis–leading to high-quality networks, delivered on time and able to address any foreseeable service requirements.



Recommended test kit: FTB 5GPro



FTB-1v2 DC FTBx-88260 FTBx-720C



FIP-435B



EX1



Ookla® and Speedtest® are registered trademarks of Ookla

DATA CENTER

Ever-increasing growth in bandwidth-hungry applications flooding data centers and the struggle to provide enhanced levels of performance inside cloud networks are driving migrations to higher data rates. Deploying fiber and network infrastructure inside data centers as quickly and efficiently as possible is the challenge. At the same time, new technologies are emerging, and data centers are struggling to keep pace. Hard choices must be made.

EXFO's unique data center portfolio helps data center managers and technicians keep up with both the explosion of data and the pace of technology change with its unique flexibility and powerful easy-to-use applications, allowing them to optimize deployment and troubleshooting times. (For 400G test solutions, please consult the 400G Power Blazer Series data sheet).

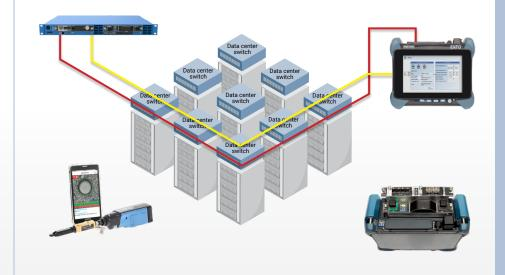
Before deployment

Ultimate flexibility and interface support FTBx-88260 CFP4 QSFP+

AOC cables SFP/SFP+/SFP28 OSFP28 (CWDM4, LR4, SR4, PSM4, etc.) Svnc interface

After deployment

Optimize deployment and troubleshooting times inside data centers with EXFO's all-in-one solutions



Optimize transceiver validation time up to 4 x OSFP28, 4 x SFP28 and 2 AOC cables





The iOptics intelligent pluggable optics test application offers a complete, powerful and easy-to-use tool for validating any type of 100M to 100G transceiver or AOC cable. It is a first-alert test that can be used in your data center to efficiently evaluate the proper operation of an optical transceiver device with minimal user configuration. The automated testing sequence includes:

- · Monitoring the pluggable's internal temperature
- Monitoring transceiver power consumption and current
- Validating the MDIO/I2C and hardware-pin operation from the transceiver or AOC cable tested
- · Validating communication per channel
- · Stress test: automated solution that validates the bit-error performance of the optical interface
- · Skew test: measures the skew associated to each physical coding sublayer (PCS) lane

In the event of a fail verdict during the execution of any of the previous tests, the faulty area is highlighted and the associated errors/alarms are saved on a test report.

Recommended test kits



NETWORK EQUIPMENT MANUFACTURERS (NEMs) AND LABS

Network equipment manufacturers (NEMs) and high-speed labs are currently facing increasing pressure to ramp up and optimize their production lines to launch high-quality products as fast and efficiently as possible. Remote and synchronous access for different teams of developers around the world has become a must. Today's challenge is to acquire the right equipment while making the right long-term technology investment.

EXFO's NEMs portfolio is a powerful, versatile and scalable test and measurement solution that incorporates rackmount (LTB-8/LTB-2) and portable (FTB-4 Pro/FTB-2 Pro) platforms with a wide variety of modules, providing unique flexibility. The Open Transceiver System (OTS) enhances the portfolio by enabling interface mix-and-match, which allows users to maximize the life of the tester and, at the same time, be ready for future standards.

EXFO's Multilink provides easy-to-use remote access and automation tools for EXFO's rackmount and portable solutions. Taken together, they help NEMs to not only boost productivity and agility but also to accelerate their time to market while keeping CAPEX in check. (For 400G test solutions, please consult the 400G Power Blazer Series data sheet).

	Network system design and validation/verification	 Standard-based testing Multirate testing from 10M to 400G Client testing: Ethernet, FC, OTN, SONET and SDH
iÐ	Transceiver validation: optical and electrical test	 iOptics Transceiver stress test Power and temperature monitoring
	Transceiver validation spectral analysis	Optical spectrum analyzer for SMSR testing on transceiver production floor
	5G wireless and core validation	 eCPRI validation up to 25G eCPRI QoS measurement and dual-port CPRI/OBSAI link validation and BERT
	Ethernet and FlexE testing	 BERT Unframed BERT per lane Traffic generation Service validation Synchronization tools Service disruption time evaluation Support for FlexE 2.1 G.mtn path OAM including connectivity verification and bidirectional delay measurement
	OTN advanced tools	 OTN, multistage mapping Ethernet over OTN, ODU0 and ODUflex Multichannel OTN and mix mapping
	Remote access and automation	Remote access Automation tools

Inventory management

Recommended test kit





SUMMARY OF KEY FEATURES

KEY FEATURES	
Detailed compliance testing	 IEEE 802.3 - 2018 standard CFP MSA CFP4 Hardware Specification Revision 1.1 18 Mar 2015 CFP MSA Management Interface Specification Version 2.4 (R06b) ITU-T G.709, G.798 and G.872
Multi-interface support	 Pluggable, MSA-compliant QSFP+ transceivers Pluggable, MSA-compliant CFP4 and QSFP28 transceivers Pluggable, MSA-compliant SFP28 optical transceiver Pluggable, MSA-compliant SFP/SFP+ electrical and optical transceivers External timing reference (DS1/E1/2 MHz/10 MHz) Low-speed and high-speed reference clock output for eye diagram measurements Active optical cable support Tunable SFP+ and complete ITU-T grid with 100 GHz and 50 GHz spacing
Robust physical-layer validation	 CAUI-4/XLAUI lane error generation and monitoring PCS lane mapping and monitoring capability Per-lane skew generation and measurement PCS error generation and monitoring per lane Full MDIO/I2C read/write access
PRBS patterns per lane	Allows users to configure different PRBS patterns on different CAUI-4/XLAUI lanes in 40G/100G, and on physical lanes in OTU3/OTU4 unframed configurations; typically used to identify crosstalk issues when looking at the eye diagram
Per-wavelength power measurement	Allows users to measure the received optical power per wavelength CFP4 and QSFP+/QSFP28 transceivers
iOptics	 Optical-device I/O interface quick check Optical TX power-level test Optical RX signal-presence and level test BERT and frequency offset standard Framed excessive skew test Temperature and power consumption monitoring
Layer 2/3/4 Ethernet testing	 Unframed BERT up to 100G EtherBERT at 10M, 1G, 10G, 25G, 40G, 50G and 100G using fixed frames (up to 16000 bytes) or EMIX Round-trip latency measurements with pass/fail verdict up to 100G Dual-port Ethernet testing capabilities from 10M to 100G, including 25G, 40G and 50G 100 GigE through mode testing RFC 2544, including throughput, back-to-back, latency and frame loss with dual test set for bidirectional measurements Ether6AM (ITU-T Y.1564) with dual test set for bidirectional measurements RFC 6349: Performs TCP testing with single or multiple TCP connections from 10BASE-T up to 100G; discovers the MTU, RTT, actual and ideal TCP throughput; user can apply suggested window size boost factor to optimize test results or perform multiple client iPerf tests against the RFC 6349 iBert can additional, completely automated RFC 6349 test can be run in conjunction with the EtherSAM (TJT) 1564 test that performs service configuration and service performance tests using remote loopback or dual test set mode for bidirectional mesus; an additional, completely automated RFC 6349 test can be run in conjunction with the EtherSAM (TJ, 1564) tests, or on its own to perform layer-4 TCP testing, with the inclusion of discovering the maximum transmission unit (MTU) and round-trip time (RTT), as well as the actual and ideal TCP throughput of the circuit under test Dual test set mode Layer-2 control protocol testing offers the most complete autoes allowing single user to perform end-to-end testing by looping up and looping down remote devices (EXFO and 3rd gart party units) up to layer 4. Traffic generation and shaping of up to 16 streams of Ethernet and IP traffic, and monitoring of throughput, latency, packet jitter, frame loss and out-of-sequence Q-in-C capability with the ability to go up to three layers of stacked VLANs VLAN CoS and ID preservation Ping and traceroute functions; user can configure up to 1
Synchronization	 Validates 1588 PTP packet network synchronization services, emulates PTP clients, and generates and analyzes messages between master/clients, clock quality level and IPDV Validates SyncE frequency, ESMC messages and clock quality levels Ability to perform time error analysis and wander measurement; evaluation if the signal under test meets multiple standardized masks (MTIE, TDEV) Ability to perform packet-based time error analysis for 1G and 10G LAN optical ports
MPLS	Generates and analyzes streams with up to two layers of labels
Carrier Ethernet OAM	Fault-management and performance-monitoring Ethernet and MPLS-TP OAM protocols, including Y.1731, 802.1ag, MEF, Link OAM (802.3ah) and G.8113.1 OAMs
Advanced filtering	Ability to configure up to 10 filters, each with four fields that can be combined with AND/OR/NOT operations; a mask is also provided for each field value with IPv4 and IPv6 capabilities
Packet capture	 Ethernet packet capture up to 4 Mbit, depending on the rate Configurable triggers including errors and header fields Data capture in packet capture (PCAP) format; read through Wireshark



KEY FEATURES (CON	(סידו
OTN testing	 OTU4 (112 Gbit/s), OTU3 (43 Gbit/s), OTU3e1 (44.57 Gbit/s), OTU3e2 (44.58 Gbit/s), OTU2 (10.71 Gbit/s), OTU2e (11.10 Gbit/s), OTU2f (11.32 Gbit/s), OTU1 (2.67 Gbit/s), OTU1e (11.05 Gbit/s) and OTU1f (11.27 Gbit/s) unframed and framed BER tests FEC testing: error insertion and monitoring OTL 3.4 and 4.4: alarm and error generation and monitoring OTL, ODU, OPU overhead manipulation and monitoring OTU, ODU (including ODU TCM), OPU layer alarm/error generation and analysis OTU, ODU (including ODU TCM) trace messages Round-trip delay (RTD) measurement OTN SDT measurement OTN sDT measurement OTN through and OTN intrusive through mode testing Multiplexing/demultiplexing of ODU13, ODU23, ODU13, ODU03, ODU013, ODU0123, ODU04, ODU014, ODU134, ODU24, ODU234, ODU34, ODU14, ODU124, ODU1234 with PRBS pattern and GigE and 10 GigE client mappings into OPU payloads. ODUflex at ODU2, ODU3 and ODU4 rates with full flexibility to configure the required bandwidth based on n x 1.25 Gbit/s tributary time slots with a PRBS pattern into the ODUflex payload; 40 GigE client mapping into ODU3 into ODU4 Performance monitoring: G.821, M.2100 Frequency analysis and offset generation including frequency sweep Power OTN OH analysis for BERT and synchronization testing of multiple fields in the OTN OH, including GCC0/1/2
Multichannel OTN and mixed mapping testing	 100G OTN validation of individual channel connectivity Support for mixing and mapping of ODU0, ODU1, ODU2, or ODU3 data containers into an ODU4 container Alarm/error monitoring Single alarm/error injection on one single channel or on all channels at one time Concurrent OTN BERT analysis Simultaneous channelized SDT measurement Flexible channel/tributary slot selection
Ethernet mapping over OTN	 Ethernet mapping over OTN respectively, with GMP support 40G transcoding capability with alarms, errors and statistics GMP alarms, errors and statistics GigE mapping into ODU0 using GFP-T, 10 GigE mapping into ODU2 using GFP-F, direct 10 GigE mappings into ODU1e/2e in different ODU multiplexing structures, and 40 GigE client mapped into ODU3/ODU4 Flexibility to map up to a 10G Ethernet client signal into ODUflex
SONET/SDH mapping over OTN	 OC-768/STM-256 mapping in ODU3 OC-192/STM-64 mapping in ODU2 OC-48/STM-16 mapping in ODU1 OC-12/STM-4 and OC-3/STM1 mapping in ODU0
SONET/SDH testing	 PRBS pattern payload generation and analysis down to STS-1/AU-3 granularity High-order mappings: STS-1/3c/12c/48c/192c and AU-3/AU-4/AU-4-4c/16c/64c Section/RS, Line/MS and high-order (STS/AU) path overhead manipulation and monitoring Section/RS, Line/MS and high-order (STS/AU) path alarm/error generation and monitoring Single, rate and burst error insertion modes High-order (STS/AU) pointer generation and monitoring Performance monitoring: G.821, G.828, G.829, M.2100, M.2101 Frequency analysis and offset generation Automatic protection switching (APS) and SDT measurements Round-trip delay (RTD) measurements Tandem connection monitoring
Fronthaul	 CPRI layer-2 link validation for BBU or RRH from 1.2G to 24.3G. CPRI option 10 (24.3G) can be tested with either SFP28 or QSFP28 on the FTBx-88260. OBSAI layer-2 link validation for BBU or RRH from 1.5G to 6.1G BBU emulation allowing RF level validation of RRHs, RET status and control and remote SFP identification eCPRI BER testing: unframed and framed L2/3/4 BER measurement, bit error injection, one-way/round-trip delay measurement, QoS metrics and Pass/Fail verdict for 10G/25G rates. eCPRI 25G can be tested with either SFP28 or QSFP28 on the FTBx-88260. iORF: intelligent spectrum analysis over CPRI. Automated analysis and detection of interference and PIM issues at the push of one button
OpticalRF™	The most powerful real-time high-resolution RF spectrum analysis over CPRI. Quickly identify issues such as RF interference and passive intermodulation (PIM) from the BBU site
Remote access	Supported via EXFO Remote ToolBox, EXFO Multilink, VNC or Web VNC
Report generation	Test reports generated in PDF and HTML formats. Reports are easily customizable and can be automatically generated at the conclusion of each test.

LASER SAFETY



Complies with FDA 1040.10 and IEC 60825-1:2014

EXFO

EXFO headquarters T +1 418 683-0211 **Toll-free** +1 800 663-3936 (USA and Canada)

EXFO serves over 2000 customers in more than 100 countries. To find your local office contact details, please go to www.EXFO.com/contact.

EXFO is certified ISO 9001 and attests to the quality of these products. EXFO has made every effort to ensure that the information contained in this specification sheet is accurate. However, we accept no responsibility for any errors or omissions, and we reserve the right to modify design, characteristics and products at any time without obligation. Units of measurement in this document conform to SI standards and practices. In addition, all of EXFO's manufactured products are compliant with the European Union's WEEE directive. For more information, please visit www.EXFO.com/recycle. Contact EXFO for prices and availability or to obtain the phone number of your local EXFO distributor.

For the most recent version of this spec sheet, please go to www.EXFO.com/specs.

In case of discrepancy, the web version takes precedence over any printed literature.